# PUBLICWORKS @WORK

JULY 13, 2021

ROADWAY ASSESSMENT
IDENTIFICATION & PRIORITIZATION







## BACKGROUND

- Last year staff provided a presentation to the Board on publicly dedicated, privately maintained roadways and the assessable paving program
- At the conclusion of the presentation, the Board directed staff to:
- Develop criteria to prioritize roadway maintenance conversions
- Identify potential funding strategies for assessable paving








# IDENTIFICATION

Tier	Dedication	Maintenance	Surface	USD	Mileage
1	Public	County	Unpaved	In USD	4.1
2	Public	County	Unpaved	Outside	7.4
3	Public	Private	Paved	In USD	17.4
4	Public	Private	Unpaved	In USD	5.1
5	Public	Private	Unpaved/Paved	Outside	8.8 (6.5 unpaved, 2.3 paved)
6	Private	Private	Any	Both	963.9





# IDENTIFICATION



Public, County, Unpaved, Inside




Public, County, Unpaved, Outside



Public, Private, Paved, Inside





## IDENTIFICATION



Public, Private, Unpaved, Inside



Public, Private, Unpaved, Outside



Public, Private, Unpaved, Outside





▶Private property

Right of way width

County standards

Environmental concerns

Lack of maintenance


Majority favor

Funding constraints

Assessment equitability

Socioeconomic





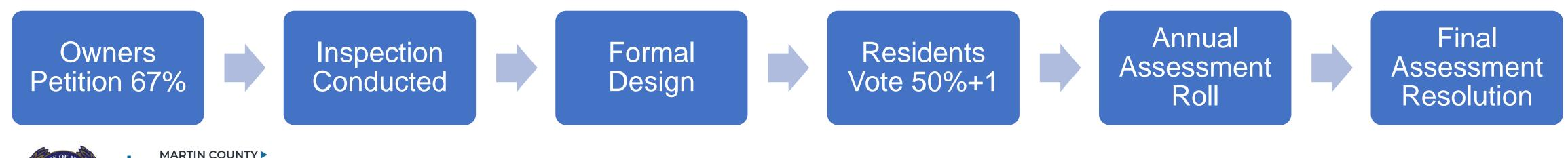
### CURRENT STRATEGY

CIP Roads Project for Tier 1 Roads (public, County, unpaved, in USD)


- Programmed for funding at \$350,000 per year starting FY23
- Scenario: Conversion of Tier 1 will take 12 years utilizing 100% programmed funds at full County contribution
- Cost benefit to the County

#### Remaining Roadways

- Handled on petition basis (67% support) through Roadway MSBU Program
- No finite contribution amount
- No programmed funding source







## POST PETITION INSPECTION

Petition with 67% support received prompts an inspection of:

Pavement Condition

Pavement Width

Asphalt Thickness

Road Base

Striping

Signage


ROW Width

Encroachment

Sight Distance

Stormwater System





## PROPOSED STRATEGY

Define contribution amounts by road type



Define appropriate standard for road acceptance




Develop funding source to contribute conversions

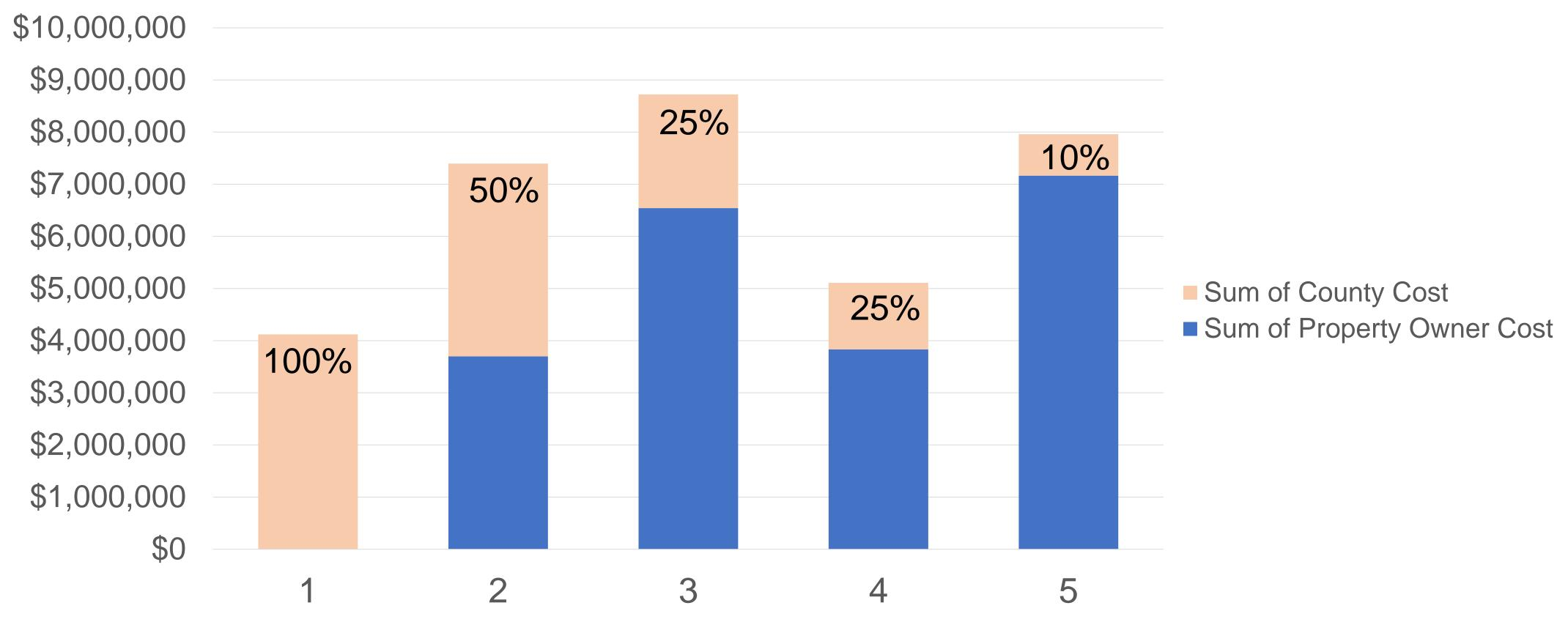


Design and construct roadways






## PROPOSED PROGRAM COST BY TIER





Total County Cost: \$12.1 million



#### ROAD STANDARDS

- At minimum, all roads must adhere to the Florida Department of Uniform Minimum Standards for Design, Construction and Maintenance for Streets and Highways (Florida Greenbook)
- Martin County local roadway standards in the Land Development Regulations go beyond the minimum requirements in the Florida Greenbook
- Some of the LDR standards could be waived for this program





#### IMPACTS TO OPERATIONS

#### **Initial Impact:**

- Average cost to bring paved roads to standard = \$500,000/ mile
- Average cost to bring unpaved roads to standard = \$1,000,000/ mile


#### Maintenance Impact:

- Annual right of way maintenance cost (Roads only) = \$10,540/ mile
- Annual paved surface cost = \$500/mile

#### Future Rehabilitation Impact:

Resurfacing cost = \$125,000/ mile (20 year life cycle, \$6,250/mile/year)





## PROPOSED REVENUE SOURCE

#### Potential Revenue Sources:


- Roads MSTU
- Gas Tax
- Franchise Fees
- Ad Valorem

Total Program Cost to County: \$12.1 million

#### Deferred Impacts to:

- Capital Improvement Plan Roadway Resurfacing
- Neighborhood Restoration Program
- Septic to Sewer Program






#### RECOMMENDATIONS

Formalize a program for converting roadways to the appropriate standard in accordance with each tier of Roadway MSBU project as presented.

Proceed with the paving of County maintained dirt roads within the Urban Service utilizing the Dirt Road Paving (Urban Service District) CIP project fund allocations starting in FY23.





### ALTERNATIVE RECOMMENDATIONS


Prioritize the conversion of Tier 1 roadways into paved roads

- -Fund this over 4 years at \$1 million/year starting in FY22
- -Funding source TBD

Set aside County contribution funds for Tier 2-5 roadway conversions

- -\$350,000 annually for contributions based on previous percentages starting in FY23
- -Participation will be determined by the MSBU petition process
- -Funding source TBD





# QUESTIONS



